#### Print and SMD Switch Short Stroke 11.4 mm







SMS with adapter and elongated button, J-lead

See below:

### **Approvals and Compliances**

#### **Description**

- Switches are possible with different heights
- High-quality gold and silver contacts
- Solder terminals

### **Unique Selling Proposition**

- Reliable tactile feedback on input
- Simple assembly
- Long life time

#### Weblinks

**Climatical Data** 

Operating Temperature

pdf data sheet, html datasheet, General Product Information, CAD-Drawings, Product News, Detailed request for product

### **Technical Data**

Electrical Data	
Switching Voltage	30 VAC/ 42 VDC
Switching current	50 mA
Rated Switching Capacity	0.12 W
Lifetime	> 1 million actuations at Rated Swit- ching Capacity
Contact Resistance	$< 50 \mathrm{m}\Omega$
	$<$ 150 m $\Omega$ after lifetime
Insulation Resistance	> 100 MΩ
Duration of Bounce	typ. 0.15 ms
Mechanical Data	
Actuating Force	IP40 : 1.8 ± 0.4 N
	IP67: 2.2 ± 0.4 N
Actuating Travel	$0.35 \pm 0.1 \text{ mm}$
End Stop Strength	> 100 N
	> 1 million actuations
·	

operating temperature	40 0 10 00 0
Storage Temperature	-40 °C to 85 °C
IP-Protection	IP40 / IP67
Soldering Data	
Soldering Methods	Reflow
Solderability	245°C / 5 sec (IEC 60068-2-58 Test Td)
Resistance to Soldering Heat	260 °C / 10 sec (IEC 60068-2-58 Test Td)
Material	
Sealing membrane IP67	VMQ
Contact Material Gold	CuZn37 1.5 µm Ni 0.5 µm Au
Terminals	CuZn37 SnNi
Socket	Thermoplastic (PA 4.6)
Actuator	PA4
Cover of Actuator	X 12 CrNi 17 7
Elongated Button	Thermoplastic (PC)

-40°C to 85°C

#### **Approvals and Compliances**

Detailed information on product approvals, code requirements, usage instructions and detailed test conditions can be looked up in Details about Approvals

SCHURTER products are designed for use in industrial environments. They have approvals from independent testing bodies according to national and international standards. Products with specific characteristics and requirements such as required in the automotive sector according to IATF 16949, medical technology according to ISO 13485 or in the aerospace industry can be offered exclusively with customer-specific, individual agreements by SCHURTER.

### **Application standards**

Application standards where the product can be used

Organization Design Standard Description IEC/UL 62368-1 Audio/video, information and communication technology equipment - Part Suitable for applications acc. <u>IEC</u> 1: Safety requirements

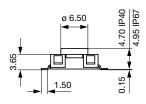
# Compliances

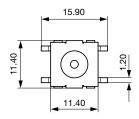
The product complies with following Guide Lines

Identification	Details	Initiator	Description
RoHS	RoHS	SCHURTER AG	Directive RoHS 2011/65/EU, Amendment (EU) 2015/863
50	China RoHS	SCHURTER AG	The law SJ / T 11363-2006 (China RoHS) has been in force since 1 March 2007. It is similar to the EU directive RoHS.
REACH	REACH	SCHURTER AG	On 1 June 2007, Regulation (EC) No 1907/2006 on the Registration, Evaluation, Authorization and Restriction of Chemicals 1 (abbreviated as "REACH") entered into force.

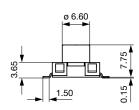
# Dimension [mm]

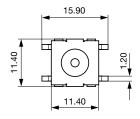
SMS Gullwing Base module



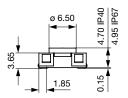


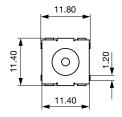
# SMS Gullwing Variable height



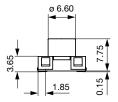


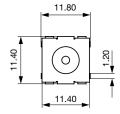
# SMS J-lead Base module



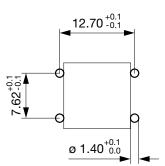


SMS J-lead Variable height

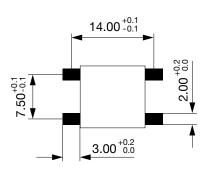




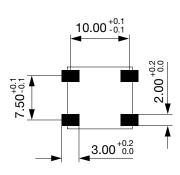
PCP Lead



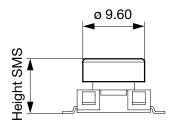
**Gullwing Lead** 

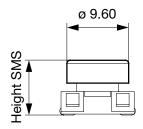


J-Lead



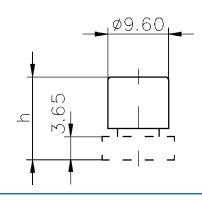
SMS Gullwing with elongated button SMS J lead with elonged button

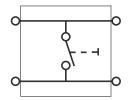




# **Diagrams**

Circuit Diagram SMS/PMS





# Order number key

S M S - H07 - D09	- AG - B - S	- A - 0
1 2 3	4 5 6	7 8
Туре		Q 1
PMS	=	PMS
SMS	=	SMS
Switch height		<b>2</b>
4.55 mm	=	H06
4.7 mm 7.6 mm	=	H07 H14
7.75mm	=	H15
8.35 mm	=	H18
9.1 mm	=	H20
9.85 mm	=	H24
10.6 mm	=	H26
11.35 mm	=	H28
12.1 mm	=	H30
12.4 mm	=	H32
12.85 mm	=	H34
13.6 mm 14.35 mm	=	H36 H39
14.35 mm	=	пзэ H41
15.85 mm	=	H44
16.6 mm	=	H46
17.35 mm	=	H48
18.1 mm	=	H50
18.85 mm	=	H52
19.6 mm	=	H55
22.6 mm	=	H57
Actuator diameter 6.5 mm	=	© 3 D09
6.6 mm	=	D09 D10
9.6 mm	=	D10
Contact material		Q 4
Silver	=	AG 4
Gold	=	AU
SnNi	=	SN
IP specification		5
IP40	=	Α
IP67	=	В
Soldering type		<b>6</b>
THT	=	Т
SMD	=	S
Terminal type		<b>7</b>
Straight	=	1
J-Connector	=	3
Gullwing	=	4
Packaging		<b>8</b>
None	=	0
Blister	=	A
Bulk material	=	В

# **Variants**

IP Protection Class Front Side	Terminal	Туре	Overall height / Color	Order Number
IP40	Gullwing	Short actuator	-	1241.1600.23
IP40	J-Lead	Short actuator	-	1241.1601.23
IP40	Gullwing	Short actuator	-	1241.1600.11
IP40	Gullwing	Short actuator	-	1241.1600.23
IP40	Gullwing	Long actuator	-	1241.1612.11
IP40	Gullwing	Long actuator	-	1241.1612.23
IP40	J-Lead	Short actuator	-	1241.1601.11
IP40	J-Lead	Short actuator	-	1241.1601.23
IP40	J-Lead	Long actuator	-	1241.1613.11
IP40	J-Lead	Long actuator	-	1241.1613.23
IP67	Gullwing	Short actuator	-	1241.1606.11
IP67	Gullwing	Short actuator	-	1241.1606.23
IP67	Gullwing	Long actuator	-	1241.1618.11
IP67	Gullwing	Long actuator	-	1241.1618.23
IP67	J-Lead	Short actuator	-	1241.1607.11
IP67	J-Lead	Short actuator	-	1241.1607.23
IP67	J-Lead	Long actuator	-	1241.1619.11
IP67	J-Lead	Long actuator	-	1241.1619.23
-	-	Elongated button	8.50 mm / yellow	0862.8101
-	-	Elongated button	9.25 mm / orange	0862.8102
-	-	Elongated button	10.00 mm / red	0862.8103
-	-	Elongated button	10.75 mm / blue	0862.8104
-	-	Elongated button	11.50 mm / green	0862.8105
-	-	Elongated button	12.25 mm /grey	0862.8106
-	-	Elongated button	13.00 mm / black	0862.8107
-	-	Elongated button	13.75 mm / white	0862.8108
-	-	Second elongated button	-	0862.8226

Availability for all products can be searched real-time: https://www.schurter.com/en/info-center/support-tools/stock-check-distributors

Additional elongated button for long actuators must be ordered separately

From 14:50 mm an additional (second) elongated button for intermediate sizes (h + 6 mm) is required. This must be ordered separately

Packaging unit	.xxxx.11 = (100 pcs.)
	.xx1x.23 = (450 pcs.)
	.xx0x.23 = (700 pcs.)

**Switches**